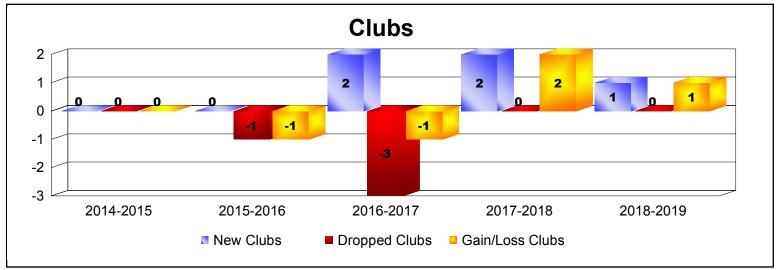
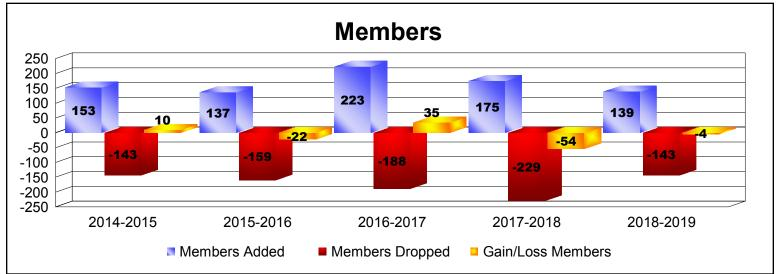
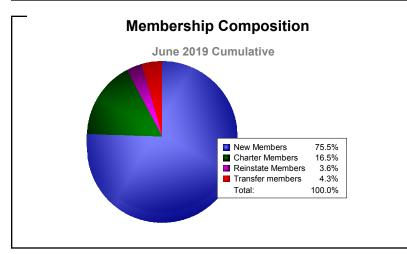
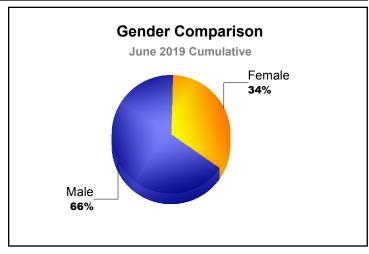
District 29 I As of June 2019 Cumulative

Year	New Clubs	Dropped Clubs	Gain/ Loss Clubs	New Members	Charter Members	Reinstate Members	Transfer Members	Total Member Added	Total Members Dropped	Gain/ Loss Members
2014-2015	0	0	0	140	0	8	5	153	-143	10
2015-2016	0	-1	-1	128	1	4	4	137	-159	-22
2016-2017	2	-3	-1	139	64	10	10	223	-188	35
2017-2018	2	0	2	117	43	14	1	175	-229	-54
2018-2019	1	0	1	105	23	5	6	139	-143	-4
Average	1	-1	0	126	26	8	5	165	-172	-7









MBR0065 Page 1 of 1 10/3/2019 3:10:11PM